

## Heavy Duty Scale Model SR®V942

# "The Measure of Excellence"

hen you need a scale that is durable and heavy duty, consider the SRV942. While used primarily in stationary veterinary practices, this scale also has a wide range of application in the zoological field.

Constructed of stainless steel with a weighing capacity of 550 pounds, the SRV942 is extremely durable and provides consistent weight readings.

The rechargable battery permits remote weighing when required. The SRV942 is equipped with a wall mount and power adaptor for stationary applications.

This scale is equipped with wheels and a fixed handle to allow for easy transport when required.

Whatever your weighing needs may be, **SR**Scales is "The measure of Excellence,"



Durable and Easy to Clean

## **Surface Mat**

Removable for Quick and Easy Cleaning

Platform Size- 22"X 36"

### **Auto-Power Shutdown**

Automatically Shuts down after Two Minutes

## **Multiple Power Source Options**

Rechargable battery with AC/DC Adaptor







#### SYSTEM SPECIFICATIONS

Max Weight 550lb or 249kg

Display Resolution .2 lb or .1kg

Display Units Pounds/ Kilograms

Four Buttons On/Zero/Off, Tare, Unit

and Hold

Hold Freezes the weight on

the display

Tare Allows objects to be

placed on scale and

zeroed out

Power Rechargeable battery

with DC Adaptor

Surface Mat Removable for easy

cleaning

Built-in handle and **Portability** 

wheels

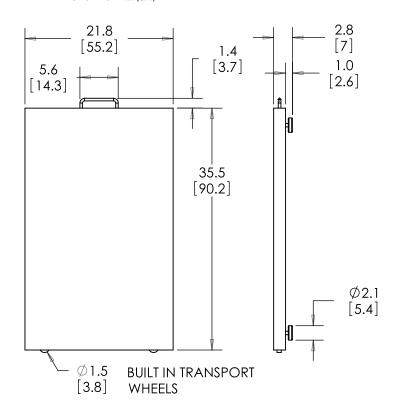
Auto-Power Down Approximately two (2)

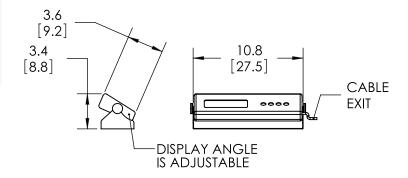
minutes of non-use

Two (2) Years Warranty

# Heavy Duty Scale Model **SR**®V942

DIMENSIONS in (cm)



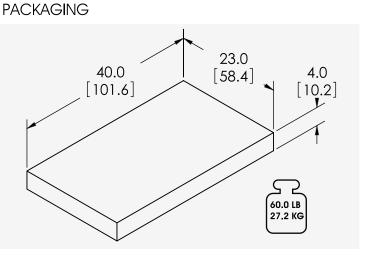


#### **ACCESSORIES and OPTIONS**

### **Description** SRV942M

Replacement Mat Replacement Charger

**Part Number** SRV942CH





# **In-Floor Scale** Model SRV947IFS

## "The Measure of Excellence"

he SRV947IFS is a flush mounted platform scale. This is a great alternative when floor space is at a premium. The flush surface eliminates tripping hazards and hallway accessibility issues.

The weighing surface is covered with a durable two part epoxy surface which provides years of maintenance-free service.

As a weighing station the scale will easily accommodate small and large animals. The large capacity allows pets to be easily weighed in kennels by taring out the kennel weight. The built-in surface ring makes cleaning underneath the scale a breeze. Rugged and durable, this built to last scale comes with quality and

reliability you've come to expect

from SR Scales.

Weight Capacity - 400 Lbs. or 182 Kgs.

**Always On -** AC wall power means the scale is always on and ready to weigh

**Auto-Hold** - Scale will automatically lock in on weight above 1 Kilogram

Memory Recall - Recall the last stored weight



SR®Instruments, Inc. 600 Young Street, Tonawanda, NY 14150 USA







#### SYSTEM SPECIFICATIONS

Max Weight 400 Lb / 182 kg

Display Resolution 0.1 Lb/Kg

Accuracy 0.1% + /-1 digit of

displayed resolution

Display Units Pounds / Kilograms

Power 120VAC 50-60 Hz

Memory Press HOLD/RECALL to

store the current weight.
Pressing HOLD/RECALL
again will retrieve the
last stored weight.

Warranty 2 years

Note: Professional installation is required. Please consult with an SR team member prior to purchase.



# In-Floor Scale Model SRV947IFS

