

NOMAD Pro 2 Handheld X-ray System

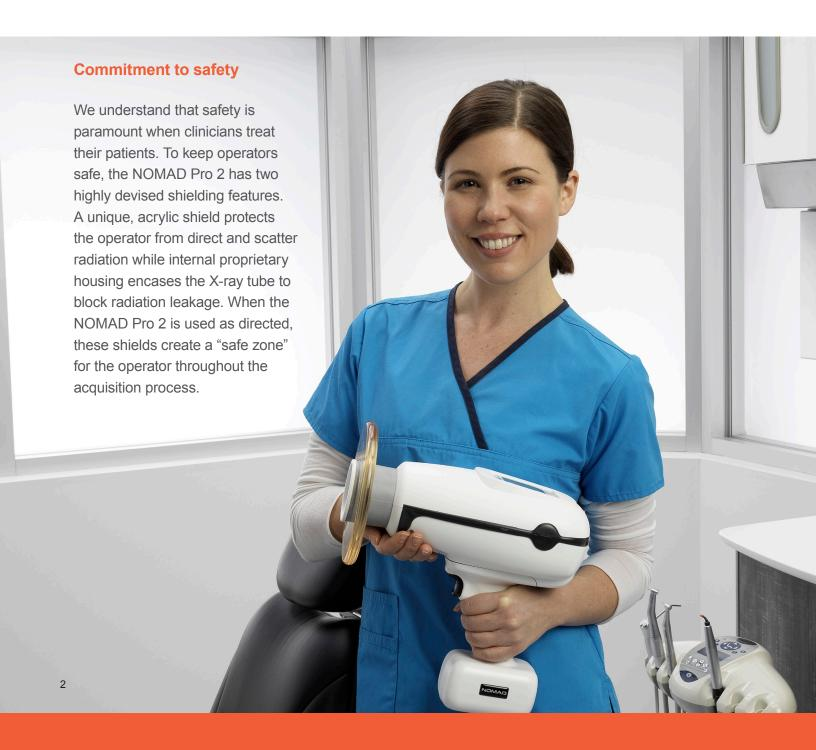




DEXIS™ NOMAD Pro 2

The power and freedom of imaging in your hands

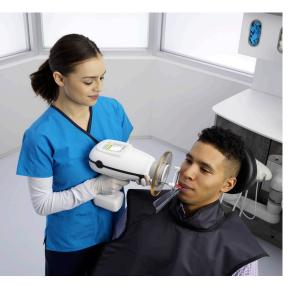
The highly portable NOMAD Pro 2, now under the trusted DEXIS brand—lets you gain all the reliability and efficiency advantages that every busy dental office needs and appreciates. The NOMAD Pro 2 provides powerful freedom in workflow that is unattainable with wall-mount units. From its safety and portability to its image capture and innovative features, the NOMAD Pro 2 is designed with the practice, the clinician, and the patient in mind.



Focus on image quality

We know that you want to provide the best diagnosis for your patients, and the best diagnosis starts with the best image quality. You can depend on NOMAD Pro 2 to help produce sharp, clear radiographic images. NOMAD Pro 2 utilizes the latest in X-ray technology—a 0.4 mm focal spot plus a 60kV DC X-ray generator that consistently delivers precise, repeatable exposures.



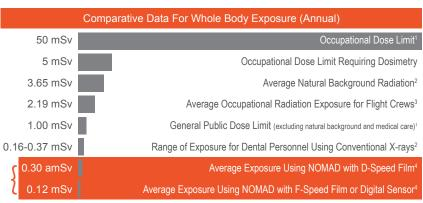


Efficient workflow advantages

Freedom is in your hands with the ability to take an X-ray anywhere out of the office and in any treatment area in your practice. Portable and easy to use, the NOMAD Pro 2 allows you to move freely between operatories and to remain chairside when it really counts. This innovatively designed unit allows you to stay with your patient during the procedure, especially with fearful or challenging patients. No more leaving the room to trigger exposures only to return to find that the X-ray head has drifted or that your patient has moved necessitating a retake of the radiograph. From changing image capture settings to exposing the X-ray, you can be there by your patient's side creating a positive radiographic experience for you both.

Cost savings and maximum operating time

With NOMAD Pro 2, there's an immediate cost savings over multiple operatories that would need wall-mount units. With your new handheld system, you can save on the cost and time of special construction, wiring, and installation. Safety literature and training videos are provided, and your NOMAD Pro 2 is ready for use right out of the box.



Standards for Protection Against Radiation, 10 CFR 20 (US Federal Standards), 1994 (see also NCRP Report No. 116)

NCRP Report No. 160 (National Council on Radiation, Protection and Measurements), p 211-212.
 "Estimated Cosmic Radiation Doses for Flight Personnel," Feng YJ et al, Space Medicine and Medical Engineering, 15(4) 2002, p 265-269.
 Normalized average assumes 7,200 exposures per year, and the average length of exposure for D-speed=0.50 seconds, F-speed=0.25 seconds, digital sensor=0.20 seconds



Leading expansion across the nation

Proudly assembled in the U.S.A., the NOMAD Pro 2 was the first handheld to the market and continues to be the world's leader in intraoral X-ray units. With our past successes and award-winning design,* NOMAD Pro 2 continues to be widely accepted in this rapidly growing area of dental technology. Using vital safety and engineering research data, our company has been instrumental in moving this technology forward so that dentists can have the freedom that NOMAD Pro 2 products offer.

Innovative features



Industry-leading battery technology

Incorporating 30% more capacity than in previous models, the NOMAD Pro 2 utilizes premier battery technology that provides a more consistently reliable, long-lasting battery. This higher-capacity battery is designed to keep pace with the demands of busy dental practices and workflow, even in heavy usage. The battery cells, similar to those used in electric vehicles, are constructed out of the latest advanced materials. The battery charger has been newly developed for maximum charging power to yield the most efficient use of the system.



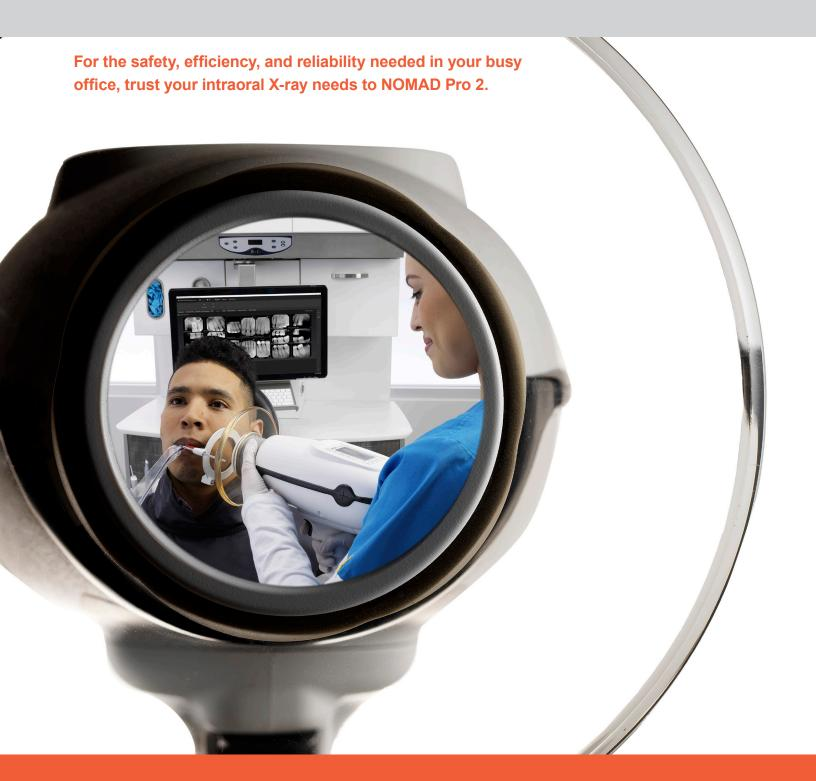
Inventive ergonomic design

Ergonomics was foremost in the redesign of the NOMAD Pro 2. Based on customer feedback the engineering team also created a more secure grip for users with smaller hands. Ergonomically designed, the handset enables the clinician with the flexibility needed to effortlessly integrate the NOMAD Pro 2 into their daily workflow. The handle base is sized appropriately so that it is more stable in your palm, while the entire handle's circumference is proportionately designed for a better fit of the human hand. The slight tapered shape from the top allows the handle to not only attain this better fit, it also becomes more steady and comfortable to use. The unit overall is much more balanced and is easily cradled to allow the operator to quickly make setting adjustments and changes in sensor position.



Intuitive user interface

The NOMAD Pro 2 touchpad interface has a new look and feel. You can easily adhere to ALARA and select the right dose for your patient's particular need by choosing from a variety of easy-to-understand, graphic settings: two body types; film, PSP or sensor modality; tooth presets that automatically adjust for dose; or you can elect to manually set exposure.



Technical specifications

Battery	21.6 V DC Lithium Ion
Voltage	60 kV true DC
Current	2.5 mA
Exposure time range	0.02 –1.00 s
Focal spot	0.4 mm
Inherent filtration	> 1.5 mm Al equivalent

Source to skin distance	20 cm
X-ray field	60 mm round
Maximum duty cycle	1:60
Total weight	6.0 lbs. (2.7kg)
Approximate dimensions	W 5.5" x L 11" x H 10.5"
	(W 14 cm x L 28 cm x H 27 cm)

About DEXIS

DEXIS innovation is nothing new. After all, our recognized, trusted products are built on over 200 years of dental imaging expertise, combining leading brands including i-CAT[™], Gendex[™], Instrumentarium, SOREDEX[™], and NOMAD[™] Pro 2. Today, over 150,000 offices trust DEXIS products around the world.

DEXIS now includes a full portfolio of products including CBCT and intraoral scanners, our legacy digital sensors and handheld x-ray system and DTX Studio™ Clinic, the next generation software. This complete digital solution works seamlessly together as well as with other systems to enhance the way you diagnose, plan, and treat patients in your practice. Elevate your patient outcomes with greater confidence — across the patient journey. With DEXIS proven solutions, you'll be able to treat patients from consultation to diagnosis to treatment to surgery and deliver appliances, all with the efficiency that you come to expect with the DEXIS brand you already know.

DEXIS | 450 Commerce Drive | Quakertown PA 18951 | USA | 1-888-88-DEXIS | DEXIS.com

The products, equipment and services illustrated and described in this brochure reflect knowledge at the time of printing. Dental Imaging Technologies Corporation accepts no liability for any deviation from the illustrations in terms of color or shape, or any errors or print errors, and retains the right to make changes to the brochure at any time. Full or partial reprinting is only permitted with permission from Dental Imaging Technologies Corporation. For indications for use, please visit: DEXIS.com

Dental Imaging Technologies Corporation reserves the right to make changes to specifications and features shown herein, or to discontinue the product described at any time without notice or obligation. Contact your local authorized representative for the most current information. Manufactured by Dental Imaging Technologies Corporation.

© Dental Imaging Technologies Corporation. All rights reserved. DX00308/RevA



Phone - 800.233.0210

www.pennvet.com

